



79.79% New Visits

Technical Profile

Browser	Visits	% visits	Connection Speed	Visits	% visits
Internet Explorer	765	56.21%	Unknown	1,361	100.00%
Safari	259	19.03%			
Firefox	229	16.83%			
Chrome	88	6.47%			
Mozilla Compatible Agent	7	0.51%			

WV Sports Council Traffic Sources Overview

Search Engines 953.00 (70.02%)

Referring Sites 252.00 (18.52%)

Direct Traffic 156.00 (11.46%)

Comparing to: Site



All traffic sources sent a total of 1,361 visits

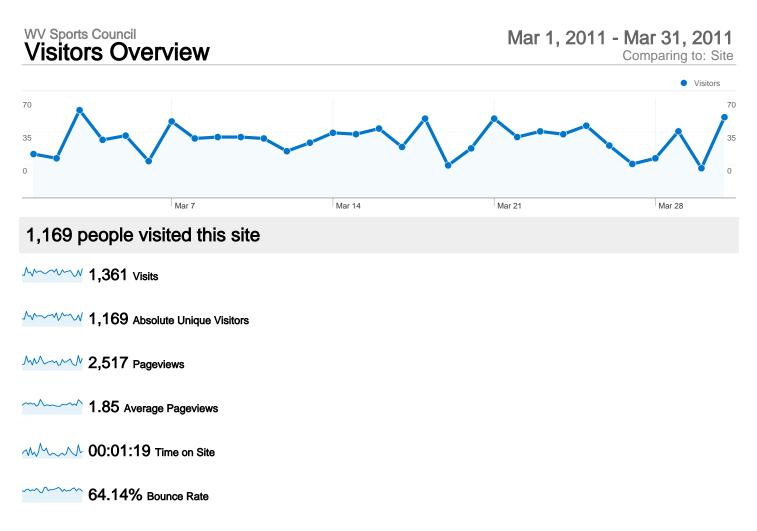
11.46% Direct Traffic

March 18.52% Referring Sites

70.02% Search Engines

Top Traffic Sources

Sources	Visits	% visits	Keywords	Visits	% visits
google (organic)	790	58.05%	wenatchee sports council	43	4.51%
(direct) ((none))	156	11.46%	wenatchee valley sports	33	3.46%
bing (organic)	95	6.98%	wenatchee youth wrestling club	25	2.62%
google.com (referral)	73	5.36%	wenatchee wa sports	10	1.05%
yahoo (organic)	46	3.38%	dryden gun club	9	0.94%



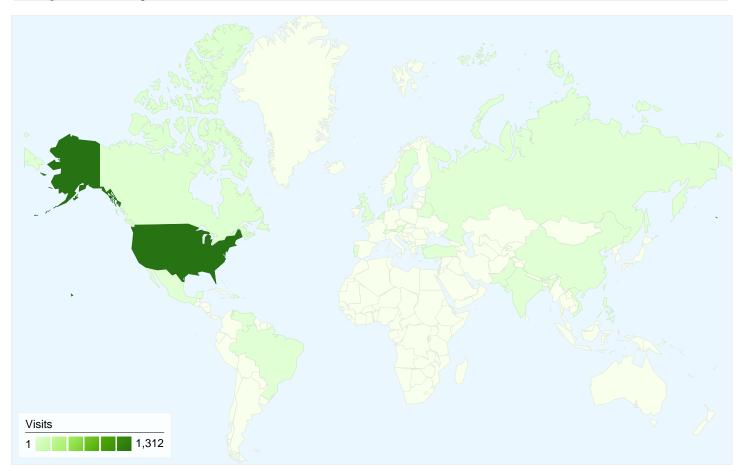
79.79% New Visits

Technical Profile

Browser	Visits	% visits	Connection Speed	Visits	% visits
Internet Explorer	765	56.21%	Unknown	1,361	100.00%
Safari	259	19.03%			
Firefox	229	16.83%			
Chrome	88	6.47%			
Mozilla Compatible Agent	7	0.51%			

WV Sports Council Map Overlay

Mar 1, 2011 - Mar 31, 2011 Comparing to: Site

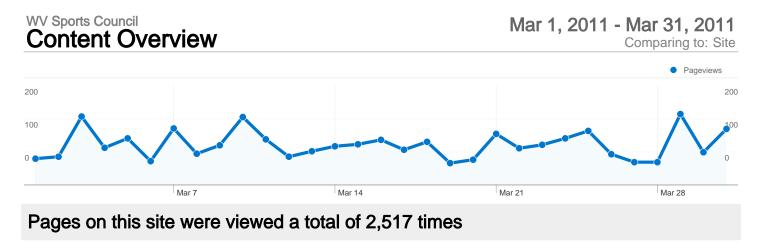


1,361 visits came from 23 countries/territories

Site Usage

Visits 1,361 % of Site Total: 100.00%	Pages/Visit 1.85 Site Avg: 1.85 (0.00%)	Avg. Time on Site 00:01:19 Site Avg: 00:01:19 (0.00%)		% New Visits 79.79% Site Avg: 79.79% (0.00%)	64.14 Site Avg	Bounce Rate 64.14% Site Avg: 64.14% (0.00%)	
Country/Territory		Visits	Pages/Visit	Avg. Time on Site	% New Visits	Bounce Rate	
United States		1,312	1.86	00:01:21	79.34%	63.72%	
Canada		21	1.29	00:00:21	90.48%	80.95%	
Turkey		4	1.75	00:00:15	75.00%	75.00%	
Mexico		2	1.00	00:00:00	100.00%	100.00%	
Sweden		2	1.50	00:00:25	100.00%	50.00%	
China		2	1.00	00:00:00	100.00%	100.00%	
United Kingdom		2	2.00	00:04:47	100.00%	50.00%	
Netherlands		1	1.00	00:00:00	100.00%	100.00%	
Pakistan		1	1.00	00:00:00	100.00%	100.00%	

Belarus	1	1.00	00:00:00	100.00%	100.00%
					1 - 10 of 23



MMM 2,517 Pageviews

March 1,947 Unique Views

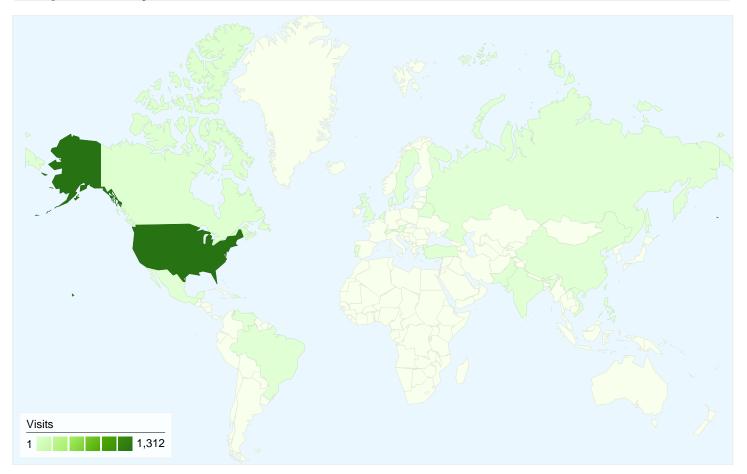
64.14% Bounce Rate

Top Content

Pages	Pageviews	% Pageviews
/	582	23.12%
/events/	251	9.97%
/sports/events.htm	151	6.00%
/sports-facilities/softball-baseball/	132	5.24%
/sports-facilities/gun-clubsranges/	73	2.90%

WV Sports Council Map Overlay

Mar 1, 2011 - Mar 31, 2011 Comparing to: Site



1,361 visits came from 23 countries/territories

Site Usage

Visits 1,361 % of Site Total: 100.00%	Pages/Visit 1.85 Site Avg: 1.85 (0.00%)	Avg. Time on Site 00:01:19 Site Avg: 00:01:19 (0.00%)		% New Visits 79.79% Site Avg: 79.79% (0.00%)	64.14 Site Avg	Bounce Rate 64.14% Site Avg: 64.14% (0.00%)	
Country/Territory		Visits	Pages/Visit	Avg. Time on Site	% New Visits	Bounce Rate	
United States		1,312	1.86	00:01:21	79.34%	63.72%	
Canada		21	1.29	00:00:21	90.48%	80.95%	
Turkey		4	1.75	00:00:15	75.00%	75.00%	
Mexico		2	1.00	00:00:00	100.00%	100.00%	
Sweden		2	1.50	00:00:25	100.00%	50.00%	
China		2	1.00	00:00:00	100.00%	100.00%	
United Kingdom		2	2.00	00:04:47	100.00%	50.00%	
Netherlands		1	1.00	00:00:00	100.00%	100.00%	
Pakistan		1	1.00	00:00:00	100.00%	100.00%	

Belarus	1	1.00	00:00:00	100.00%	100.00%
					1 - 10 of 23