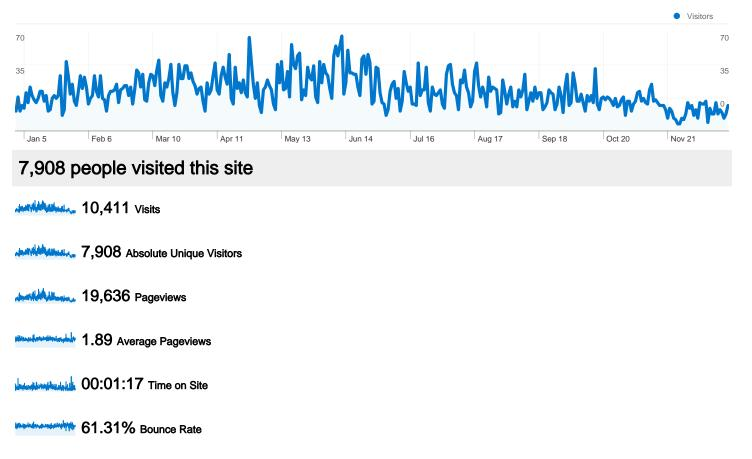


WV Sports Council Visitors Overview

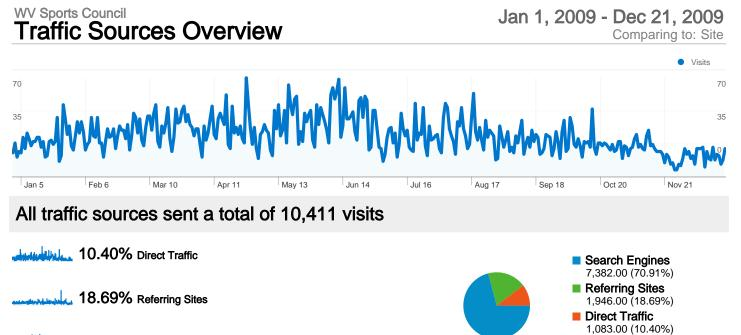
Comparing to: Site



72.46% New Visits

Technical Profile

| Browser | Visits | % visits | Connection Speed | Visits | % visits |
|-------------------|--------|----------|------------------|--------|----------|
| Internet Explorer | 7,602 | 73.02% | Unknown | 4,028 | 38.69% |
| Firefox | 1,879 | 18.05% | Cable | 3,058 | 29.37% |
| Safari | 718 | 6.90% | DSL | 1,992 | 19.13% |
| Chrome | 121 | 1.16% | Т1 | 1,025 | 9.85% |
| Mozilla | 33 | 0.32% | OC3 | 154 | 1.48% |



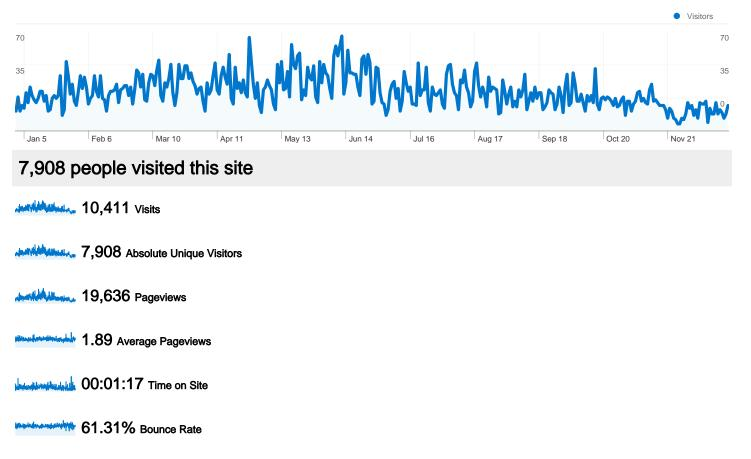
70.91% Search Engines

Top Traffic Sources

| Sources | Visits | % visits | Keywords | Visits | % visits |
|---------------------------|--------|----------|--------------------------|--------|----------|
| google (organic) | 5,531 | 53.13% | wenatchee valley sports | 263 | 3.56% |
| (direct) ((none)) | 1,083 | 10.40% | wenatchee youth football | 122 | 1.65% |
| yahoo (organic) | 690 | 6.63% | wenatchee sports council | 119 | 1.61% |
| bing (organic) | 522 | 5.01% | wenatchee youth soccer | 64 | 0.87% |
| wenatcheevalleysports.com | 457 | 4.39% | ncw youth football | 59 | 0.80% |

WV Sports Council Visitors Overview

Comparing to: Site

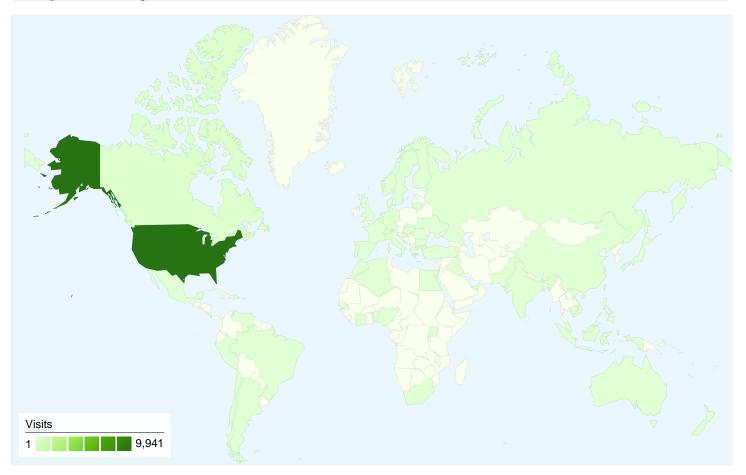


72.46% New Visits

Technical Profile

| Browser | Visits | % visits | Connection Speed | Visits | % visits |
|-------------------|--------|----------|------------------|--------|----------|
| Internet Explorer | 7,602 | 73.02% | Unknown | 4,028 | 38.69% |
| Firefox | 1,879 | 18.05% | Cable | 3,058 | 29.37% |
| Safari | 718 | 6.90% | DSL | 1,992 | 19.13% |
| Chrome | 121 | 1.16% | Т1 | 1,025 | 9.85% |
| Mozilla | 33 | 0.32% | OC3 | 154 | 1.48% |

WV Sports Council Map Overlay



10,411 visits came from 65 countries/territories

| Site | Usage |
|------|-------|

| VisitsPages/Visit10,4111.89 | | Avg. Time on Site 00:01:17 | | % New Visits 72.49% | 61.31 | Bounce Rate 61.31% | |
|-----------------------------|----------------------------------|-------------------------------|-------------|------------------------------------|--------------|-----------------------------|--|
| % of Site Total: 100.00% | Site Avg: 1.89 (0.00%) | Site Avg: 00:01:17 (0.00%) | | Site Avg: 72.46% (0.04%) | | Site Avg: 61.31% (0.00%) | |
| Country/Territory | | Visits | Pages/Visit | Avg. Time on Site | % New Visits | Bounce Rate | |
| United States | | 9,941 | 1.89 | 00:01:18 | 72.08% | 60.93% | |
| Canada | | 188 | 2.03 | 00:01:26 | 82.98% | 56.38% | |
| (not set) | | 30 | 1.60 | 00:00:20 | 46.67% | 66.679 | |
| India | | 25 | 1.68 | 00:00:26 | 96.00% | 84.00% | |
| Brazil | | 16 | 1.19 | 00:00:05 | 6.25% | 93.75% | |
| Germany | | 16 | 1.31 | 00:00:03 | 68.75% | 81.25% | |
| Italy | | 14 | 1.00 | 00:00:00 | 100.00% | 100.00% | |
| United Kingdom | | 12 | 1.83 | 00:01:11 | 83.33% | 58.33% | |
| China | | 11 | 1.18 | 00:00:05 | 81.82% | 90.91% | |
| China | | 11 | 1.18 | 00:00:05 | 81.82% | 9 | |

| Côte d'Ivoire | 9 | 1.11 | 00:00:03 | 77.78% | 88.89% |
|---------------|---|------|----------|--------|--------------|
| | | | | | 1 - 10 of 65 |

WV Sports Council Content Overview

Comparing to: Site



Pages on this site were viewed a total of 19,636 times

19,636 Pageviews


14,878 Unique Views

61.31% Bounce Rate

Top Content

| Pages | Pageviews | % Pageviews |
|----------------------------|-----------|-------------|
| /sports/events.htm | 4,807 | 24.48% |
| /sports/sports_contact.htm | 3,995 | 20.35% |
| /sports/facilities.htm | 3,913 | 19.93% |
| /sports/index.html | 1,392 | 7.09% |
| /sports/contact.htm | 1,295 | 6.60% |

WV Sports Council Map Overlay



10,411 visits came from 65 countries/territories

| Site | Usade |
|------|-------|

| Sile Usage | | | | | | | |
|---|--|--|-------------|---|--------------------|--|--|
| Visits 10,411 % of Site Total: 100.00% | Pages/Visit 1.89 Site Avg: 1.89 (0.00%) | Avg. Time on Site 00:01:17 Site Avg: 00:01:17 (0.00%) | | % New Visits 72.49% Site Avg: 72.46% (0.04%) | 61.31 Site Avg: | Bounce Rate 61.31% Site Avg: 61.31% (0.00%) | |
| Country/Territory | | Visits | Pages/Visit | Avg. Time on Site | % New Visits | Bounce Rate | |
| United States | | 9,941 | 1.89 | 00:01:18 | 72.08% | 60.93% | |
| Canada | | 188 | 2.03 | 00:01:26 | 82.98% | 56.38% | |
| (not set) | | 30 | 1.60 | 00:00:20 | 46.67% | 66.67% | |
| India | | 25 | 1.68 | 00:00:26 | 96.00% | 84.00% | |
| Brazil | | 16 | 1.19 | 00:00:05 | 6.25% | 93.75% | |
| Germany | | 16 | 1.31 | 00:00:03 | 68.75% | 81.25% | |
| Italy | | 14 | 1.00 | 00:00:00 | 100.00% | 100.00% | |
| United Kingdom | | 12 | 1.83 | 00:01:11 | 83.33% | 58.33% | |
| China | | 11 | 1.18 | 00:00:05 | 81.82% | 90.91% | |
| | | | | | | | |

| Côte d'Ivoire | 9 | 1.11 | 00:00:03 | 77.78% | 88.89% |
|---------------|---|------|----------|--------|--------------|
| | | | | | 1 - 10 of 65 |