

Site Usage

_____1,605 Visits

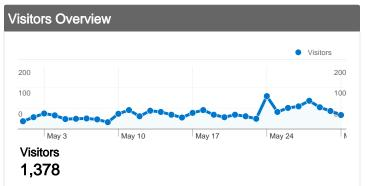
______ 2,808 Pageviews

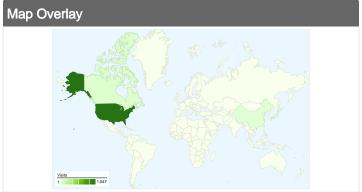
1.75 Pages/Visit

65.36% Bounce Rate

00:01:12 Avg. Time on Site

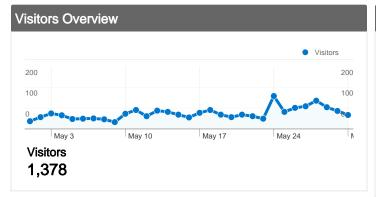
75.70% % New Visits

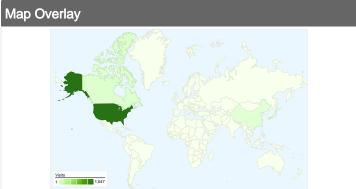




Traffic Sources Overview						
	 Search Engines 1,232.00 (76.76%) Referring Sites 251.00 (15.64%) Direct Traffic 122.00 (7.60%) 					

Content Overview		
Pages	Pageviews	% Pageviews
/sports/facilities.htm	895	31.87%
/sports/events.htm	691	24.61%
/sports/sports_contact.htm	526	18.73%
/sports/camp_fish_golf.html	135	4.81%
/sports/contact.htm	118	4.20%





2

Comparing to: Site



1,378 people visited this site

______1,605 Visits

______1,378 Absolute Unique Visitors

1.75 Average Pageviews

00:01:12 Time on Site

65.36% Bounce Rate

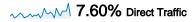
75.70% New Visits

Technical Profile

Browser	Visits	% visits	Connection Speed	Visits	% visits
Internet Explorer	1,042	64.92%	Unknown	555	34.58%
Firefox	295	18.38%	Cable	532	33.15%
Safari	167	10.40%	DSL	277	17.26%
Chrome	69	4.30%	T1	205	12.77%
Mozilla Compatible Agent	8	0.50%	Dialup	22	1.37%

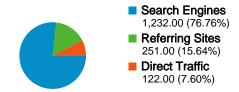


All traffic sources sent a total of 1,605 visits



15.64% Referring Sites

76.76% Search Engines



Top Traffic Sources

Sources	Visits	% visits
google (organic)	959	59.75%
bing (organic)	167	10.40%
(direct) ((none))	122	7.60%
wahset.org (referral)	61	3.80%
yahoo (organic)	59	3.68%

Keywords	Visits	% visits
sterling park wenatchee	22	1.79%
wenatchee youth football	19	1.54%
hydro park wenatchee	18	1.46%
wenatchee softball	15	1.22%
sterling invite wenatchee	11	0.89%

Comparing to: Site



1,378 people visited this site

______1,605 Visits

______1,378 Absolute Unique Visitors

1.75 Average Pageviews

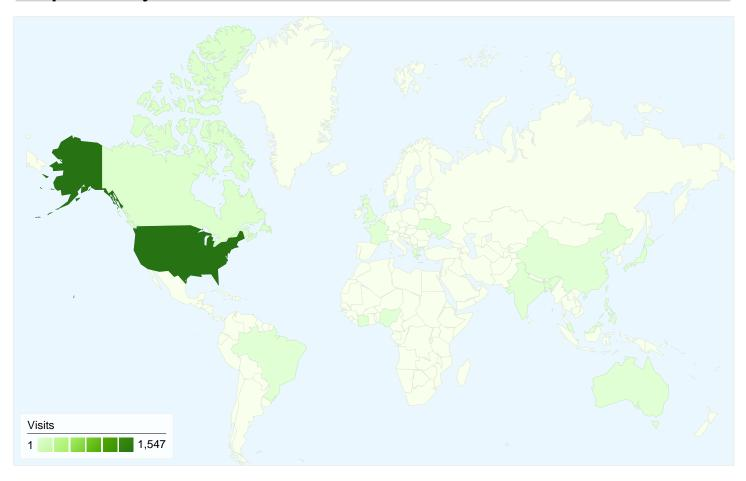
00:01:12 Time on Site

65.36% Bounce Rate

75.70% New Visits

Technical Profile

Browser	Visits	% visits	Connection Speed	Visits	% visits
Internet Explorer	1,042	64.92%	Unknown	555	34.58%
Firefox	295	18.38%	Cable	532	33.15%
Safari	167	10.40%	DSL	277	17.26%
Chrome	69	4.30%	T1	205	12.77%
Mozilla Compatible Agent	8	0.50%	Dialup	22	1.37%



1,605 visits came from 20 countries/territories

Site Usage						
Visits 1,605 % of Site Total: 100.00%	Pages/Visit 1.75 Site Avg: 1.75 (0.00%)	Avg. Time on Site 00:01:12 Site Avg: 00:01:12 (0.00%) % New Visits 75.70% Site Avg: 75.70% (0.00%)		Bounce 65.36 Site Avg: 65.36	%	
Country/Territory		Visits	Pages/Visit	Avg. Time on Site	% New Visits	Bounce Rate
United States		1,547	1.76	00:01:13	75.31%	64.96%
Canada		34	1.74	00:01:12	82.35%	73.53%
Japan		3	1.33	00:00:17	100.00%	66.67%
United Kingdom		2	1.00	00:00:00	50.00%	100.00%
China		2	3.00	00:01:06	100.00%	50.00%
Belgium		2	1.00	00:00:00	100.00%	100.00%
Malaysia		2	1.00	00:00:00	50.00%	100.00%
Australia		1	1.00	00:00:00	100.00%	100.00%
Côte d'Ivoire		1	2.00	00:00:37	100.00%	0.00%

Bangladesh	1	1.00	00:00:00	100.00%	100.00%
					1 - 10 of 20



Pages on this site were viewed a total of 2,808 times

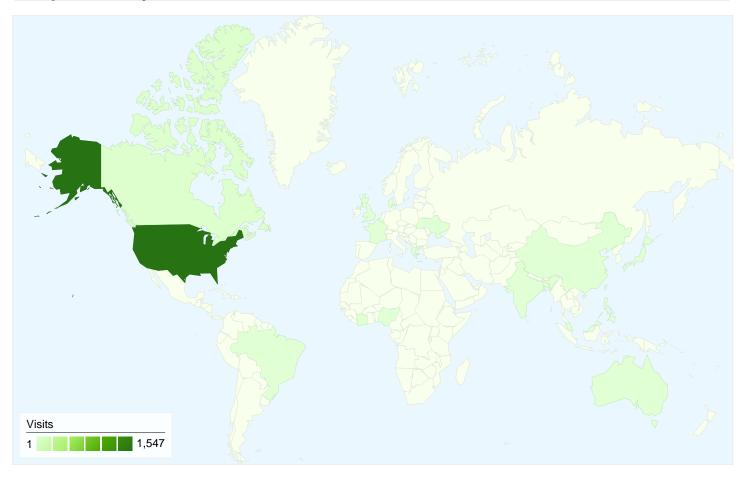
2,033 Unique Views

[→] 65.36% Bounce Rate

Top Content

Pages	Pageviews	% Pageviews
/sports/facilities.htm	895	31.87%
/sports/events.htm	691	24.61%
/sports/sports_contact.htm	526	18.73%
/sports/camp_fish_golf.html	135	4.81%
/sports/contact.htm	118	4.20%





1,605 visits came from 20 countries/territories

Visits	Pages/Visit	Ava Ti	me on Site	% New Visits	Bounce	Rate
1,605 % of Site Total: 100.00%	1.75 Site Avg: 1.75 (0.00%)	Avg. Time on Site 00:01:12 Site Avg: 00:01:12 (0.00%)		75.70% Site Avg: 75.70% (0.00%)	65.36 ° Site Avg:	%
Country/Territory		Visits	Pages/Visit	Avg. Time on Site	% New Visits	Bounce Rate
United States		1,547	1.76	00:01:13	75.31%	64.96%
Canada		34	1.74	00:01:12	82.35%	73.53%
Japan		3	1.33	00:00:17	100.00%	66.67%
United Kingdom		2	1.00	00:00:00	50.00%	100.00%
China		2	3.00	00:01:06	100.00%	50.00%
Belgium		2	1.00	00:00:00	100.00%	100.00%
Malaysia		2	1.00	00:00:00	50.00%	100.00%
Australia		1	1.00	00:00:00	100.00%	100.00%
Côte d'Ivoire		1	2.00	00:00:37	100.00%	0.00%

Bangladesh	1	1.00	00:00:00	100.00%	100.00%
					1 - 10 of 20