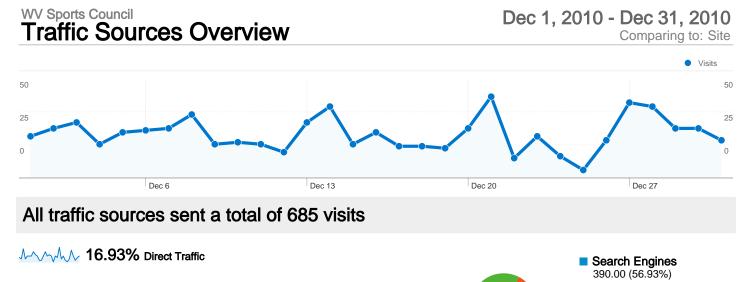


81.02% New Visits

Technical Profile

Browser	Visits	% visits	Connection Speed	Visits	% visits
Internet Explorer	402	58.69%	Unknown	261	38.10%
Firefox	130	18.98%	Cable	222	32.41%
Safari	97	14.16%	DSL	126	18.39%
Chrome	50	7.30%	Т1	71	10.36%
Mozilla Compatible Agent	6	0.88%	OC3	3	0.44%



∼∕√√ 25.69% Referring Sites

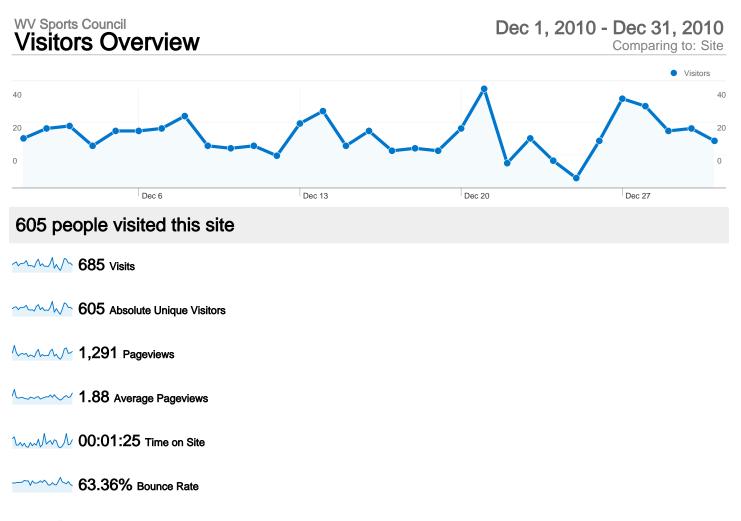
Top Traffic Sources

Sources	Visits	% visits	Keywords	Visits	% visits
google (organic)	324	47.30%	wenatchee valley sports	19	4.87%
(direct) ((none))	116	16.93%	wenatchee sports council	11	2.82%
google.com (referral)	64	9.34%	dryden gun club	6	1.54%
bing (organic)	30	4.38%	public ice skating wenatchee	5	1.28%
wenatcheevalley.org (referral)	29	4.23%	echo valley cross country	4	1.03%

Referring Sites

Other 3 (0.44%)

176.00 (25.69%) Direct Traffic 116.00 (16.93%)



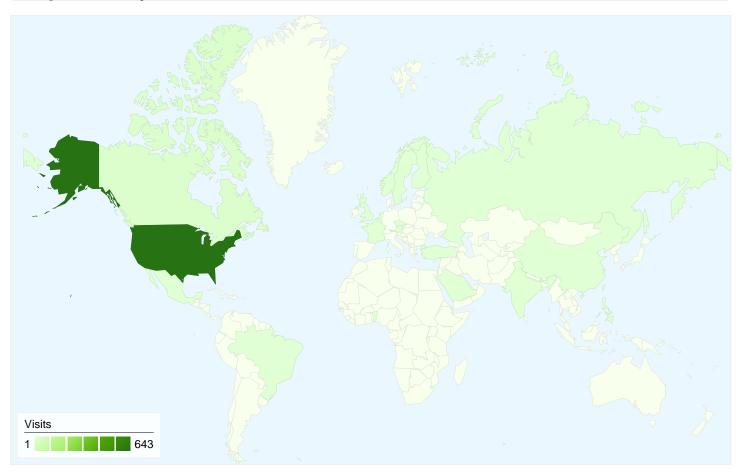
81.02% New Visits

Technical Profile

Browser	Visits	% visits	Connection Speed	Visits	% visits
Internet Explorer	402	58.69%	Unknown	261	38.10%
Firefox	130	18.98%	Cable	222	32.41%
Safari	97	14.16%	DSL	126	18.39%
Chrome	50	7.30%	Т1	71	10.36%
Mozilla Compatible Agent	6	0.88%	OC3	3	0.44%

WV Sports Council Map Overlay

Dec 1, 2010 - Dec 31, 2010 Comparing to: Site



685 visits came from 21 countries/territories

Site Usage

Visits 685 % of Site Total: 100.00%	Pages/Visit 1.88 Site Avg: 1.88 (0.00%)	Avg. Time on Site 00:01:25 Site Avg: 00:01:25 (0.00%)		% New Visits 81.17% Site Avg: 81.02% (0.18%)	63.36 Site Avg:	Bounce Rate 63.36% Site Avg: 63.36% (0.00%)	
Country/Territory		Visits	Pages/Visit	Avg. Time on Site	% New Visits	Bounce Rate	
United States		643	1.87	00:01:27	80.56%	63.30%	
Canada		16	2.38	00:01:15	93.75%	56.25%	
India		3	8.00	00:05:44	100.00%	33.33%	
United Kingdom		2	1.00	00:00:00	100.00%	100.00%	
Netherlands		2	1.00	00:00:00	100.00%	100.00%	
Turkey		2	1.50	00:00:00	50.00%	50.00%	
Czech Republic		2	1.00	00:00:00	100.00%	100.00%	
Brazil		2	2.00	00:00:00	0.00%	0.00%	
Saudi Arabia		1	1.00	00:00:00	100.00%	100.00%	

Philippines	1	1.00	00:00:00	100.00%	100.00%
					1 - 10 of 21

WV Sports Council Content Overview Dec 1, 2010 - Dec 31, 2010 Pageviews Dec 1, 2010 - Dec 31, 2010 Dec 3 (Dec 3) Dec 4 (Dec 4) D

1,291 Pageviews

March 972 Unique Views


------ 63.36% Bounce Rate

Top Content

Pages	Pageviews	% Pageviews
/	313	24.24%
/sports-facilities/skiing-alpine-cross-country/	77	5.96%
/sports/events.htm	73	5.65%
/events/	63	4.88%
/about-us/board-of-directors/	40	3.10%

WV Sports Council Map Overlay

Dec 1, 2010 - Dec 31, 2010 Comparing to: Site



685 visits came from 21 countries/territories

Site Usage

Visits 685 % of Site Total: 100.00%	Pages/Visit 1.88 Site Avg: 1.88 (0.00%)	Avg. Time on Site 00:01:25 Site Avg: 00:01:25 (0.00%)		% New Visits 81.17% Site Avg: 81.02% (0.18%)	63.36 Site Avg:	Bounce Rate 63.36% Site Avg: 63.36% (0.00%)	
Country/Territory		Visits	Pages/Visit	Avg. Time on Site	% New Visits	Bounce Rate	
United States		643	1.87	00:01:27	80.56%	63.30%	
Canada		16	2.38	00:01:15	93.75%	56.25%	
India		3	8.00	00:05:44	100.00%	33.33%	
United Kingdom		2	1.00	00:00:00	100.00%	100.00%	
Netherlands		2	1.00	00:00:00	100.00%	100.00%	
Turkey		2	1.50	00:00:00	50.00%	50.00%	
Czech Republic		2	1.00	00:00:00	100.00%	100.00%	
Brazil		2	2.00	00:00:00	0.00%	0.00%	
Saudi Arabia		1	1.00	00:00:00	100.00%	100.00%	

Philippines	1	1.00	00:00:00	100.00%	100.00%
					1 - 10 of 21